SYSTEM

VLAiSERIES VLA601i

Large Venue 3-Way Medium-Throw Full-Range Line-Array Loudspeaker with 2 x 15"

TECHNICAL SPECIFICATIONS

Frequency Range (-10 dB)1: 41 - 20kHz Frequency Range (-6 dB)1: 45 - 19.5kHz Frequency Range(-3 dB)1: 50 - 19.2kHz

Coverage Pattern

Horizontal: 60° Nominal (500 - 16kHz)

Varies with Array size and configuration Vertical:

System Sensitivity (2.83V @ 1m)

LF (2.83V @ 1m / 1W @ 1m)2: 99dB/96dB MF (2.83V @ 1m / 1W @ 1m)2: 107dB/104dB HF (2.83V @ 1m / 1W @ 1m)2: 108db/111dB

System Impedance

LF: 4 ohms MF: 4 ohms HF: 16 ohms

System Power Rating

1000W/1300W LF (100hrs/2hrs)3:

> MF4: 400W HF4: 160W

Maximum Peak Output:

System5: 147.2 dB SPL LF5: 137.9 dB SPL MF5: 142.5 dB SPL 141.1 dB SPL

System Processing

External Tri-Amp Crossover: Crossover Frequencies6: 230 Hz, 1.4kHz

Recommended Processing: Custom DSP Processing (IIR and FIR) for Crown ITHD, IT4x3500HD and DCiN, and DCi-DA

TRANDUCERS

Low Frequency: 2 x JBL 2265H, 15 inch diameter, dual 3 inch diameter voice coil, Neodymium Differential Drive Mid Frequency: 2 x JBL 2169H 8 inch diameter, dual 3 inch diameter voice coil, Neodymium Differential Drive

3 x JBL 2432H 1.5 inch exit compression driver, 3 inch voice coil High Frequency:

Transducer Power Rating

LF7 1400W/1700W MF8: 400W HF8: 150W

PHYSICAL

Rectangular 18mm and 16mm (5/8 in) exterior grade Baltic birch plywood Enclosure:

Standard finish and optional weather resitant versions (-WRC and -WRX) available Finish

Standard: Black Duraflex finish. White (-WH) available upon request.

Covered/Protected outdoor environments, thick gray Duraflex, stainless steel hardware. White and Black available (-WH, -BK) WRC: WRX: Direct exposure or extreme environments, gray fiberglass, stainless steel hardware. White and Black available (-WH, -BK)

Grill

Standard: Powder coated 14 gauge perforated steel with cloth backing

WRC/WRX: Three layer powder coated 16 gauge perforated stainless steel with cloth backing and stainless steel mesh.

Environmental IP Rating

WRC: IP55 WRX: IP56

16 points (4 top and bottom, 4 each side), threaded M10. Suspension WRC/WRX: Additional sealing neoprene stainless steel washers

Input Connectors: Barrier strip for #6 spade lug, including gland nut and cover plate.

Dimensions (H x W x D): 529 x 1347 x 767 mm (20.8 x 53.0 x 30.2 in)

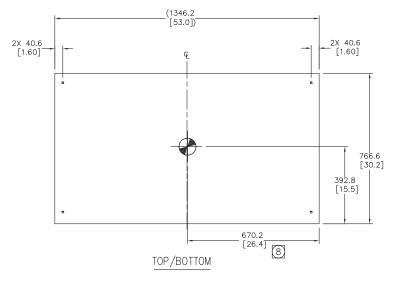
> Weight: 100.7 kg (222 lbs)

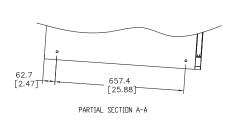
- With recommended flat preset
- With recommended lat preset
 RMS, unweighted SPL, measured under full-space conditions, normalized to 1m using broadband pink noise with a 12dB crest factor, without DSP processing.
 IEC shaped pink noise, 6dB crest factor, based on nominal impedance, 100 hrs / 2 hrs
 IEC shaped pink noise, 6dB crest factor, based on nominal impedance, 100 hrs
 Peak, unweighted SPL, mesaured under full-space conditions, normalized to 1 meter using broadband pink noise with a 12dB crest factor and flat preset
- 6. With recommended processing
- AES: Decade of pink noise, 6dB crest factor, based on minimum impedance, 100 hrs / 2 hrs
 AES: Decade of pink noise, 6dB crest factor, based on minimum impedance, 100 hrs
- 9. For ordering refer to WRC & WRX Configuration document.

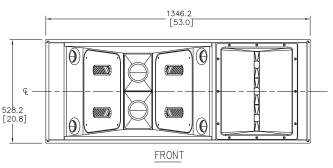
JBL continually engages in research related to product improvement. Some materials, production methods and design refinements are introduced into existing products without notice as a routine expression of that philosophy. For this reason, any current JBL product may differ in some respect from its published description, but will always equal or exceed the original design specifications unless otherwise stated.

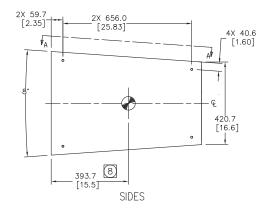


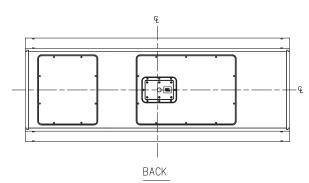
DIMENSIONS











- 1. COMPONENTS: LF- 2X 2265H : MF- 2X 2169H : HF- 3X 2432H
- 2. INPUT CONNECTORS: BARRIER STRIP TERMINAL (FOR #6 SPADE LUG)
- 3. GRILLE 16GA, STANDARD VERSION: COLD ROLLED STEEL WITH CLOTH BACKING
 WEATHER RESISTANT VERSIONS (WRC, WRX): STAINLESS STEEL WITH CLOTH AND STAINLESS STEEL MESH BACKING
- 4. MATERIALS: EXTERIOR GRADE BIRCH PLYWOOD
- 5. FINISH: STANDARD VERSION: BLACK DURAFLEX, WHITE AND GRAY AVAILABLE
 WEATHER RESISTANT VERSION (WRC): GRAY DURAFLEX, BLACK AND WHITE AVAILABLE; INTERIOR WOOD SEALER
 EXTREME WEATHER RESISTANT VERSION (WRX): GRAY FIBERGLASS COATING, BLACK AND WHITE AVAILABLE; INTERIOR GELCOAT SEALER
- 6. SUSPENSION POINTS: 16 TOTAL, 4 EA TOP & 4 EA BOTTOM, 4 EA LEFT SIDE, 4 EA RIGHT SIDE. M10 THREADED PATTERN
- 7. WEIGHT: 100.7 Kg (222 LBS)
- (8) CENTER OF GRAVITY (CG) LOCATION AS INDICATED ON DRAWING ?
- 9. ALL DIMENSIONS ARE FOR STANDARD VERSION ENCLOSURE, FOR WEATHER RESISTANT VERSIONS (WRC, WRX) ADD 0.060" (1.5MM) ADDITIONAL COATING THICKNESS
- 10. STAINLESS STEEL HARDWARE ON WEATHER RESISTANT VERSIONS (WRC, WRX)

NOTES: (UNLESS OTHERWISE SPECIFIED)